

Conveyor Belt Misalignment Switch

VG



APPLICATION

Kiepe Belt Misalignment Switches are used in conveyor installations for monitoring the true running of conveyor belts. The switches, when mounted at the running edges of a conveyor belt, will be operated if the belt deviates from it's designed running line by more than a permissable distance. The switches will then stop the conveyor drive, avoiding spillage of material or damage to the plant. The Belt Misalignment Switches can be optionally supplied with a pre-alarm position for an alert signal at slight deviation and a final cut-out and lock.

PRODUCT DESCRIPTION

The switch enclosure consists of corrosion-resistant aluminium alloy. All external parts are either of stainless steel or have been especially plated. The actuating roller is of polyamide. All VGtypes ars fitted with snap acting switches. The actuating head is removable from the main switch body and may be re-fitted in any of four positions. This, together with re-positioning of the switch trip bar allows the actuating roller to operate in any of four directions giving greater mounting versatility. All this will insure extremely safe operation, permitting to use the switch for severe operation and in outdoor installations. No maintenance will be required. For the Models VG.../5 and 6 the switching point has been set at the manufacturer's plant to approx. 12° from vertical and can be continuously readjusted in the field. The Model VG.../6 switch will latch as the admissible amount of out-of-line running is exceeded. It is unlatched locally by resetting the actuating roller. The VG 133/6 switch is equipped with two snap acting switches. An alert signal will be provided at approx. 12°, the final cut-out and latch will occur at 45°. For unlatching, the actuating roller is reset by hand.

SELECTION TABLE

Type Ref.	Pre-Alarm not included/included	Latching not included/include		witchi	Conta ng Poir 45° NC	nt at	Order number	Weight kg/each
VG 03/5	Х	Х	1	1			92.038 143.501	0,75
VG 033/5	Х	Х	2	2			92.038 143.511	0,75
VG 03/6	Х	Х	1	1			92.038 143.601	0,75
VG 033/6	Х	Х	2	2			92.038 143.611	0,75
VG 133/6	Х	Х	1	1	1	1	92.038 143.615	0,75

Spares and Options

Actuating roller for type VG $arnothing$ 25 mm	94.037 860.001
Switch element for type VG	215.15.14.10.00
Ventilation duct	580.00.16.01.01

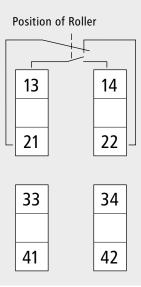
TECHNICAL DATA

Device complies with	EN 60947-5-1				
Enclosure	Aluminium alloy GK-ALSi 12				
Finish	2 - Component DD - tile enamel, yellow				
Fastening	By means 2 oblong holes for M6 bolts				
Cable Entry	3 x M20 x 1,5				
Protection	IP 65 according to EN 60529				
Rated Insulation Voltage U _i	AC 380 V / DC 440 V				
Earthing	Within Enclosure M5				
Admissible Ambient Temperatures ¹⁾	- 25 °C + 70 °C				
Switching Elements	Snap acting Switches				
Number of Contacts	1 NC + 1 NO or 2 NC + 2 NO				
Conventional Thermal Current I _{th}	10 A				
Breaking Capacity I _e /U _e	5 A/AC 250 V				
Operation per Hour	1500				
Connections	Screw clamp terminals for a wire gauge of 2,5 mm ²				
Mechanical Life	3 x 10 ⁶ Switching Cycles				
Type of Operation	Actuating Roller; with or without latch				
Actuating Roller	Polyamid 25 mm diameter				
Switching Point	At approx. 12° from vertical. With devices designed for pre-alarm, this alarm will be tripped at approx. 12° without latching action, whereas cut-out will occur at 45°, with the device then being latched				
Excursion	90° max.				
Mounting Position	vertical				
Maintenance free Options	Ventilation duct to avoid condensation				

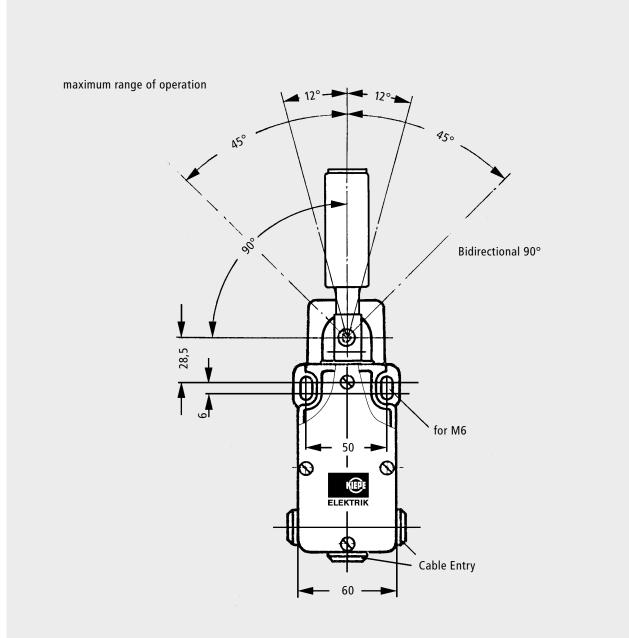
¹⁾ Deviating ambient temperature upon request

TECHNICAL DATA

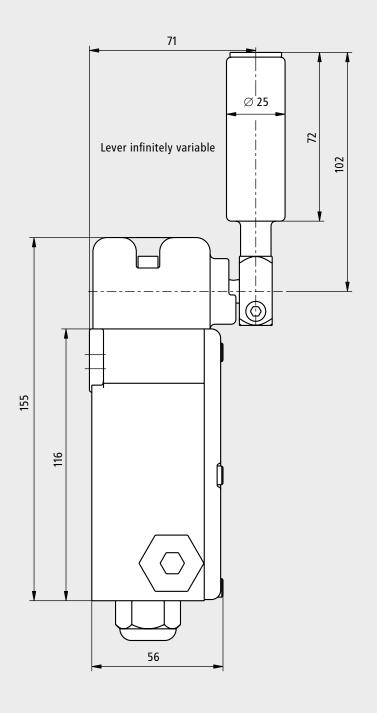
Terminal Markings (maximum configuration)



DIMENSIONS



DIMENSIONS



Subject to change without notice.

Kiepe Electric GmbH

40599 Düsseldorf (Germany) · Kiepe-Platz 1 Phone +49(0)2117497-0 · Fax +49(0)2117497-420 info@kiepe-elektrik.com · www.kiepe-elektrik.com